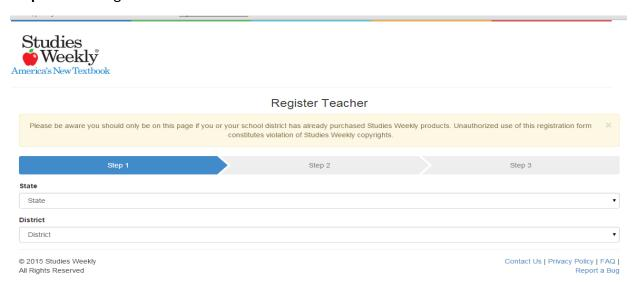
## **Steps to Creating a Studies Weekly Teacher Account**

**Step 1:** Go to the following website: <a href="https://www.studiesweekly.com/online/">https://www.studiesweekly.com/online/</a>

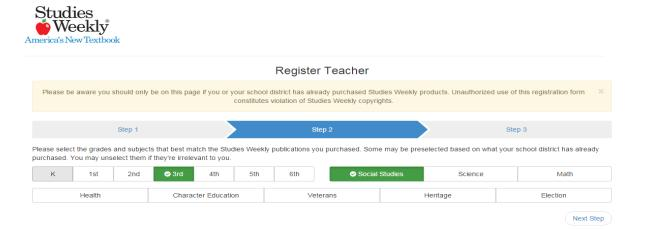




Step 2: Click 'Register Teacher'.



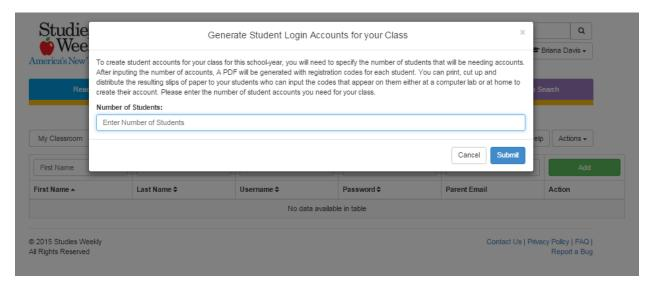
**Step 3**: Enter in the State and District information. The next page will ask you to select the grades that you teach. Make sure you select 'Social Studies'. Click 'Next Step' when finished.



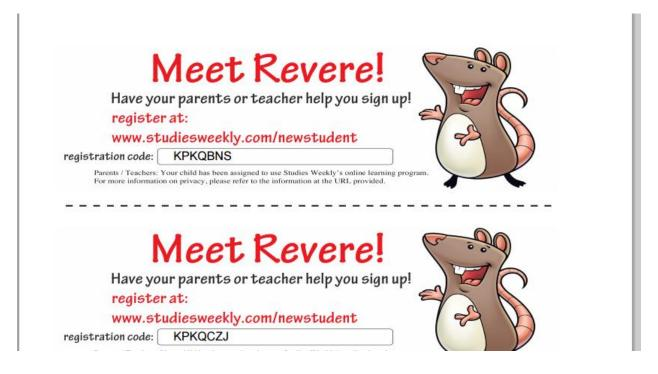
**Step 4:** Enter in your information. Make sure that you use your school email address. Follow the directions on which icon to click on in the light blue bar near the bottom. It will look different on your page. When you are finished, click 'Register Teacher'. Click 'Finalize Registration'.

Register Teacher
Please be aware you should only be on this page if you or your school district has already purchased Studies Weekly products. Unauthorized use of this registration form constitutes violation of Studies Weekly copyrights.
Step 1 Step 2 Step 3
Fill out the form below to complete the teacher registration.
Full Name
Full Name
Email Address
Email Address
Password
Password
Confirm Password
Confirm Password
School
School ▼
■ I would like to receive the weekly newsletter that contains important tips on how to best use Studies Weekly in the classroom.
Click or touch the Eye
Register Teacher

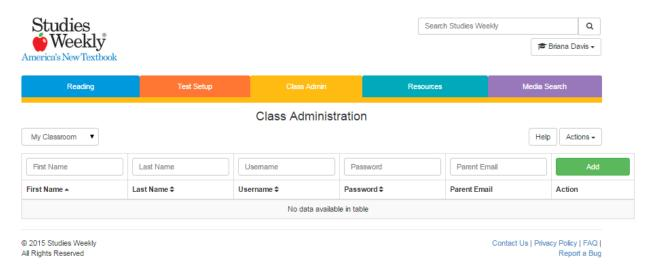
**Step 5:** Enter in the number of students you will have in your class this year. A PDF document will be created with the student codes on them to cut out and hand out to students.



Make sure you save the PDF so that you can print it when you are ready to hand out to students. The PDF with the student registration codes looks like this:



**Step 6:** You can now add students to your classroom. Enter in the appropriate information.



Your account is now set up! If you click on 'Actions' next to the 'Help' button, you can edit your classroom, add more student codes, assign documents, etc.

If you have any questions or need assistance, please contact Instructional Technology at 3867.